


# National Coffee Data Trends


# Media Highlights Spring 2021





## America's favorite beverage for a decade

More Americans choose coffee each day than any other beverage



Americans drink...

Nearly 2 cups a day per c<u>apita</u> Nearly 3 cups a day per coffee drinker


#### 646 million

cups of coffee per day



### COVID-19 drives coffee drinking at home

#### At-home coffee hits record high



85% of coffee drinkers had at least one cup at home

Up more than 10% since 2017



#### Americans are embracing new coffee habits

41% tried a **new type** of coffee during the pandemic

27% have tried to replicate a favorite coffee shop drink at home 25% bought new types of coffees

Drive-through & app ordering both up 30% 23% bought a new coffee machine for home

### Pandemic restrictions cut away-from-home preparation by 30%



Spring 2021 Media Highlights

### Ready for recovery, building a new normal



nca

Spring 2021 Media Highlights

While many Americans enjoy their home coffee routines, **35% miss their favorite coffee businesses & beverages** 



48% of Americans are already returning to their favorite coffee shops or plan to in the next month



### Those returning to work are more comfortable

23% fewer workers are cutting back on using shared coffee stations, compared to September 2020

17 % more are returning to local coffee businesses

How do you take your coffee? Top preparation methods



42% drip coffee maker



24% singlecup systems



brewing



8% instant & 8% ready to drink

#### Coffee o'clock



83% coffee at breakfast



9% coffee at dinner



